"I didn't even know this was possible" Peyronie's Disease in 2020

Yonah Krakowsky MD

Women's College Hospital and Mount Sinai Hospital

Yonah.krakowsky@sinaihealthsystem.ca







Conflicts of Interest

Acerus, Paladin, Pfizer, Verity, Felix, Sprout







Objectives

Explore how to counsel patients on the basics of Peyronie's Disease

 Explore treatment options for Peyronie's Disease and Erectile Dysfunction

Top 5 tips in the initial management and treatment of Peyronie's















Peyronie's Disease: Deformity + Plaque (distinct from chordee)

Peyronie's Disease is common

Natural History suggests 12% improvement

Biggest morbidities: Sexual and Psychological







1) Peyronie's Disease: Deformity + Plaque (distinct from chordee)

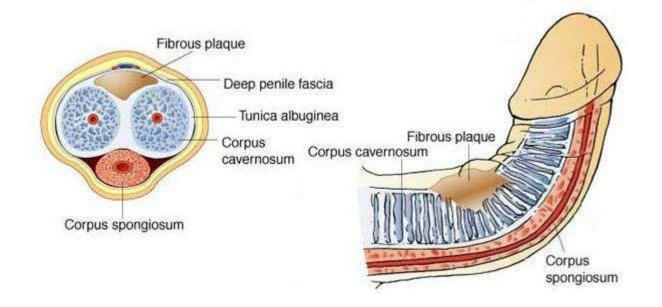








1) Peyronie's Disease: Deformity + Plaque (distinct from chordee)









2) Peyronie's Disease is common


• 4-10% of men







4-10% of Men have some degree of bend



3) Natural History suggests 12% improvement within 12 months of onset







Doc, will it get better on it's own?

Probably not

Wait until pain goes away and curve stabilizes before pursuing treatment (i.e there is no urgency)







4) Biggest morbidities: Sexual and Psychological







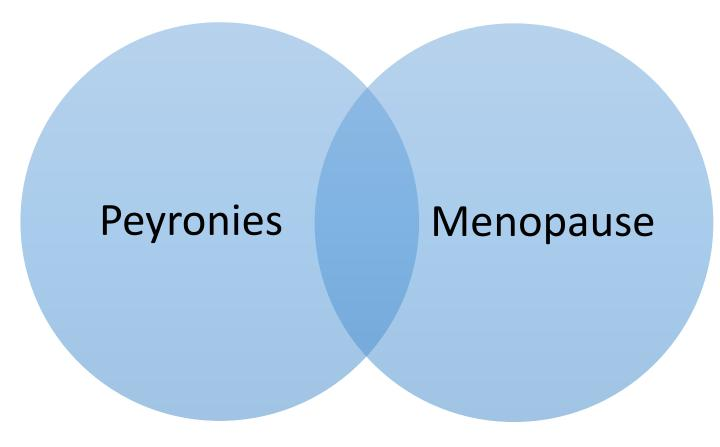
4) Biggest morbidities: Sexual and Psychological

- Depression
- Anxiety
- Suicide Attempts or Ideation















1) Photography for appointments









2) Pain will dissipate

- NSAIDS
- ? Co enzyme Q10
- ?Shockwave

What treatments are available for Peyronie's disease?

The practitioners at Peak Health Group are exclusive providers of our Acoustic Wave3 Therapy Protocol in the Greater Scottsdale area, as well as in their new Las Vegas office.

Our AWT Protocol is a noninvasive, pain-free, proven method for breaking down penile scar tissue. Without the scar tissue, your penis resumes normal erectile function.

If you're in pain or feel embarrassed when you have an erection due to Peyronie's disease, turn to the expert team at Peak Health Group. Call for a consultation or book your appointment online today.







3) Treat ED first

- Will better characterize cure
- Curve may be less bothersome if erections are rigid
- Pills >>>> injections/surgery







4) There is no role for Shockwave to improve angulation or deformity

- 5 RCTS, 1 Meta-analysis: ALL NEGATIVE!
- Mild/Moderate improvement for pain
- ?decrease plaque size without impacting deformity







Don't Expect Shockwave to Work









5) U/S is of little benefit, rarely indicated

- Intralesional treatment is based on physical exam
- Doppler provides little information that will change management
- Plaque size isn't very relevant







Treatment Options

- Oral Therapy
- Traction Therapy
- Intralesional Verapamil
- Intralesional CCH
- Surgery (plication, graft, implant)







Choosing the Right Hot Sauce



Choosing your Hot Sauce

Dish Factors

Taste Factors

Sauce Factors







Choosing your Peyronie's Treatment

Patient factors





Curve Factors













Oral Therapy

2018 Canadian Urological Association guideline for Peyronie's disease and congenital penile curvature

Anthony J. Bella, MD¹; Jay C. Lee, MD²; Ethan D. Grober, MD³; Serge Carrier, MD⁴; Francois Benard, MD⁵; Gerald B. Brock, MD⁵







Oral Therapy

Oral therapy

There is currently no approved oral treatment of PD in Canada. The few available trials have not enrolled enough patients to attain sufficient power, and meta-analysis is difficult because of the heterogeneity of treatments and duration of followup, as well as inconsistencies across study endpoints.

The following medications have either been shown in studies with low/moderate level of evidence to be without proven efficacy/limited potential efficacy and may have deleterious side effects.

None of the following oral agents are recommended for standard care of PD in Canada: Vitamin E, tamoxifen,







Treatment Factors















Traction









Intralesional CCH (Xiaflex ®)

- Health Canada Approved
- Large randomized clinical trials
- 60-75% responders
- Average curve improvement is 17 degree (approx 30%)
- Side effects: can be severe






Attention: Dispense the

fedication Guide to each

for intralesional use.



What's involved in administering CCH?









Day 2 after administration









Summary of Peyronie's Disease

Factors of to consider:

- Type of deformity +/- plaque
- Penile rigidity
- Costs
- Goals







Summary of Peyronie's Disease

- Photos are great
- Shockwave for deformity doesn't work
- Don't need an U/S
- Treat ED first
- The pain WILL improve!







Thank you

Yonah.krakowsky@sinaihealthsystem.ca





